



Medicine Hub

Quick start guide for Farmers



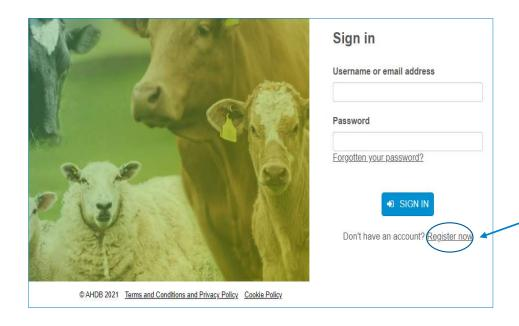
What you need to get started

- County Parish Holding Number (CPH) and Herd/Flock numbers
- If entering data for cattle you will need your CTS web service user ID and password in order to link to your CTS account*
- Details of medicines used during the year
- Animal population this is entered after all medicines when submitting a completed medicines return

*This can take up to 14 days to arrive from BCMS and they are the same credentials you use to link your farm management software to CTS.



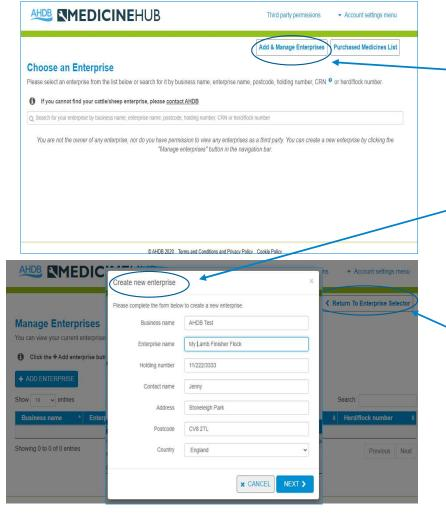
Registration & Logging in



- Go to https://medicinehub.org.uk/
- If it's your first time logging in then click Register now and complete the details
- Once registered you will receive an email with a one time passcode in order to log in

MEDICINEHUB

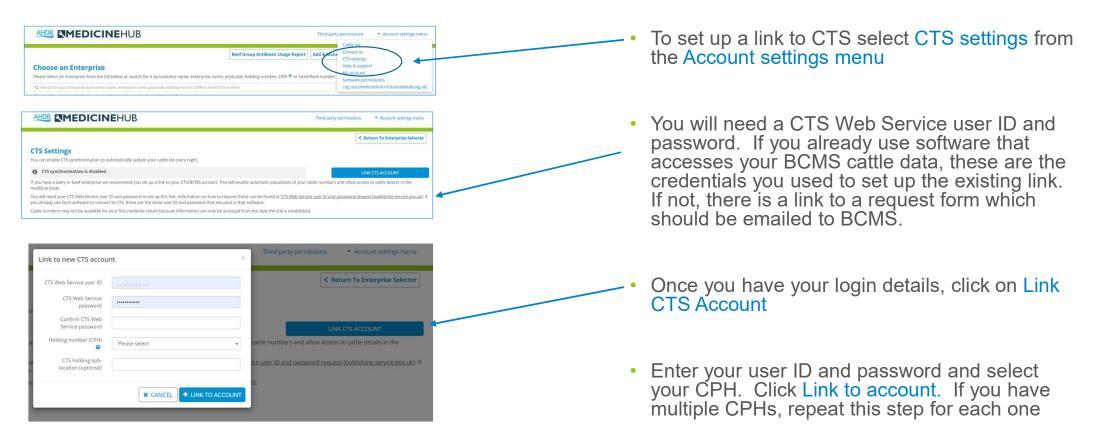
Setting up Enterprises



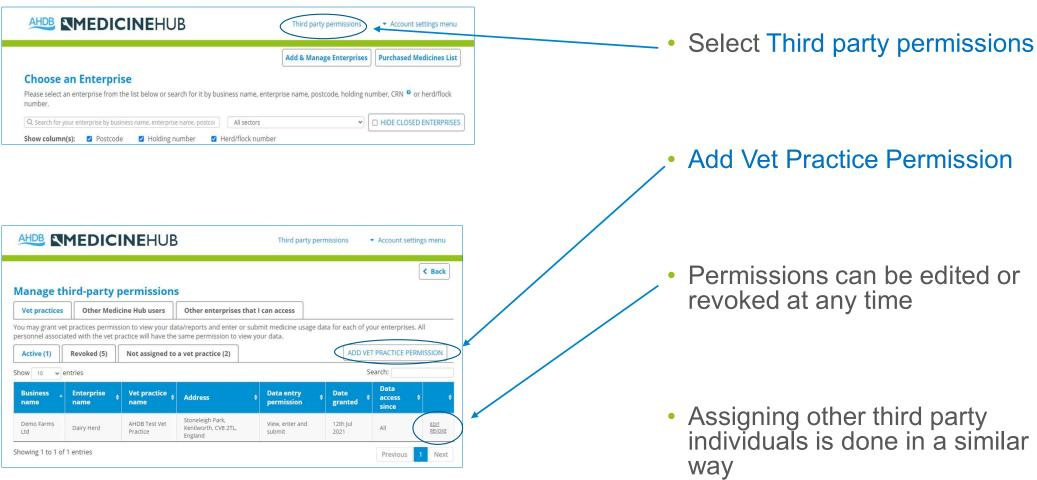
- To add an enterprise click on Add &
 Manage Enterprises
- Complete the required fields
- Repeat this step for each of your enterprises that you wish set up
- Once all enterprises are added click Return to Enterprise Selector and select the enterprise you want to enter data for



Linking to CTS

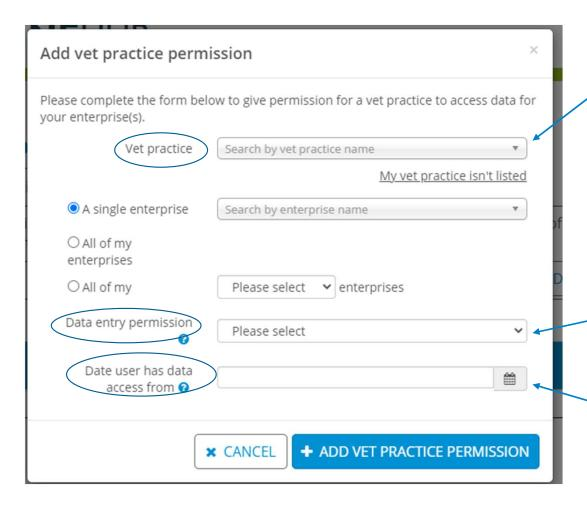


MEDICINEHUB Assigning your vet or another third party





Assigning your vet



- Select your vet practice from the drop down list
- Select which enterprises your vet can see
- Select the level of access for your vet from the following:-

View only
View and enter
View, enter and submit

 Leave this field blank on initial registration. If changing vet practice at a later date, you may wish to restrict access to only recent data



Data Entry

Data Entry


0	Total medicine use Select this option if you only want to provide total medicine use data (including antibiotic use).
0	Full medicine book
	Select this option if you would like to use the Medicine Hub as a full medicine book for recording individual and group treatments.
0	Allocate purchased medicines
	Select this option if you would like to submit returns for all of your enterprises at once by allocating your purchased medicines.
0	Medicine Hub Excel templates
	Select this option to download a Medicine Hub Excel template to your computer which can be used offline and to upload completed Excel spreadsheet

Select this option if you would like to import data from an external source, e.g. herd/flock software

- Medicine Hub requires two types of information to produce reports
 - Medicine usage (incl. product name and amount)
 - Number of animals within the enterprise
- Select the most appropriate data entry method for your enterprise (see further information at the end of this guide)



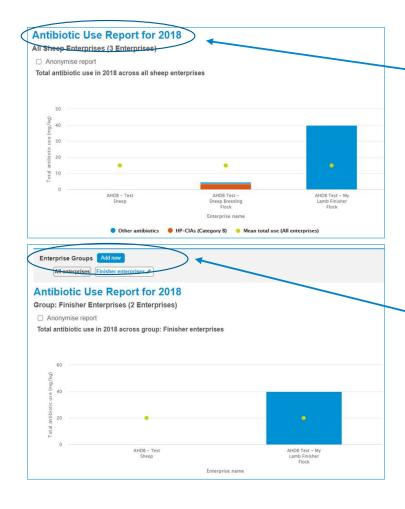
Individual Enterprise Reports



- Antibiotic use report shows the total amount of antibiotics used per kilogram of animal live weight on your enterprise (mg/kg)
- Medicine use report shows the total amount of all medicines used within your enterprise



Group Reports



- Where you have more than one enterprise within a sector, Group
 Reports allows you to view medicine use data for all enterprises
- Where you have more than one similar enterprise within a sector you can set up an Enterprise
 Group to view medicine use for the selected enterprises

MEDICINEHUB

Further Help and Support

- Support Email:- medicinehub@ahdb.org.uk
- Support Phone Number: 02477 719414
- Help and Support pages are available once logged in from: https://medicinehub.org.uk/#/Support
- Further resources are available from:- https://ahdb.org.uk/medicine-hub

